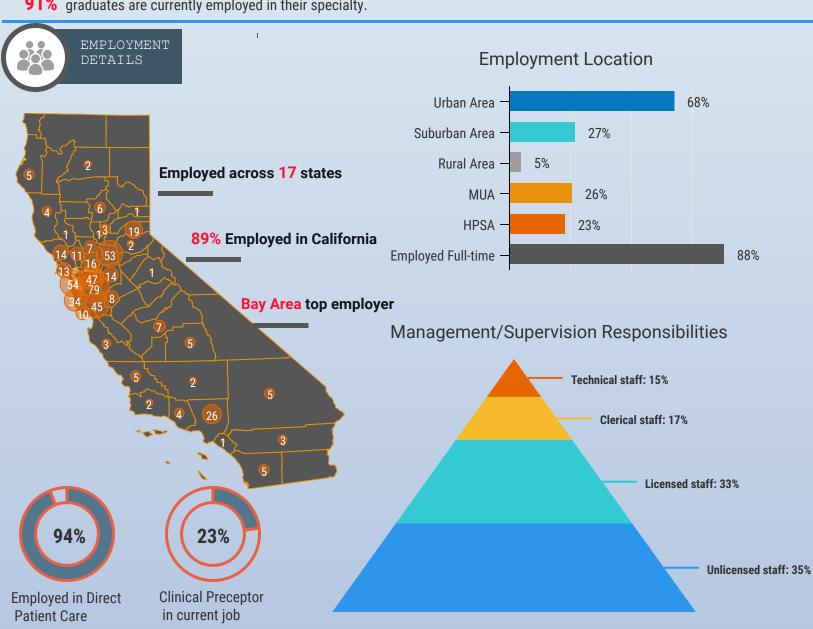




75% of 2013-2014 graduates were employed in their specialty within six months of graduation from SMU.

81% of 2017-2018 graduates were employed in their specialty within six months of graduation from SMU.

91% graduates are currently employed in their specialty.



Annual Full-time Salaries (Average)

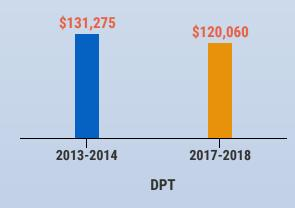
ABSN and BSN



FNP, CM and DNP



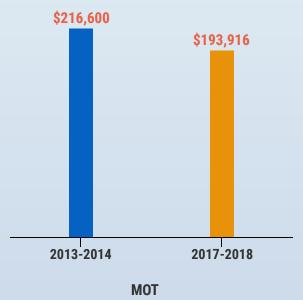
MPA



\$93,421 \$86,867

ELCM and ELFNP

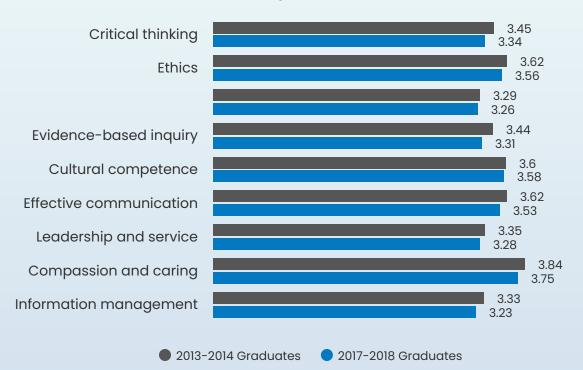






Competency Ratings (self assessment)

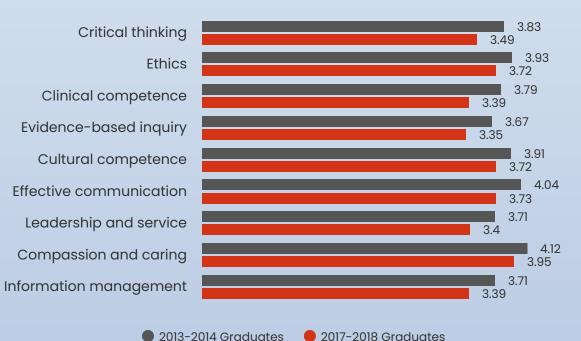
Level of Competence at Graduation



Graduates leave SMU with higher levels of competency in "Ethics", "Cultural competence" and "Compassion and caring" outcomes compared to other outcomes

Scale - 1: Below Entry Level 5: Master Clinician Level

Current Level of Competence



Competency levels increase the most in areas of "Clinical competence", "Critical Thinking" and "Evidence based Inquiry" after three years in the profession

Other Achievements



Pursued advanced certifications/degrees (33%)



Participated in health related community service (19%)

Participated in research projects (10%)



Published articles (1%)

Received honors/awards/grants (12%)



Alumni Satisfaction









Would Recommend SMU because.....

Would Not Recommend SMU because...

Alumni expectations from SMU....

"Excellent program"
"Good instructors"
'Good reputation"
"Fantastic program"
"Good accelerated
program"
"Training was
incredible"

"Too expensive" "Disorganized" "Large debt" "Support groups"
"FB page for each cohort"
"Resume and Cover letter
workshop"
"Better preceptorships"
"Networking Opportunities"