



## **Fact Sheet** 2020-2021

OAKLAND | SACRAMENTO | SAN FRANCISCO | FRESNO | ONLINE

### **Mission**

Samuel Merritt University educates students to become highly skilled and compassionate healthcare professionals who positively transform the experience of care in diverse communities.

### Vision

Samuel Merritt University will become nationally recognized as a premier, multi-specialty health sciences institution. Expert faculty and staff will shape an inclusive learning environment where all students experience best teaching practices and state-of-the-art learning approaches. The University will select and support students who will flourish in the rigorous academic programs, learn to practice expertly, and pass licensure or certifications examinations on first attempt.

### **Values**

At Samuel Merritt University, we value:

- $a \, learning \, environment \, where \, we \, challenge \, our selves \, and \, our \, students \, to \, think \, critically, seek \, challenge \, our \, students \, to \, think \, critically, seek \, challenge \, our \, students \, to \, think \, critically, seek \, challenge \, our \, students \, to \, think \, critically, seek \, challenge \, our \, students \, to \, think \, critically, seek \, challenge \, our \, students \, to \, think \, critically, seek \, challenge \, our \, students \, to \, think \, critically, seek \, challenge \, our \, students \, to \, think \, critically, seek \, challenge \, our \, students \, to \, think \, critically, seek \, challenge \, our \, students \, to \, think \, critically, seek \, challenge \, our \, students \, to \, think \, critically, seek \, challenge \, chal$ mastery, and act compassionately;
- a collegial environment where we are fair, respectful, and behave with integrity;
- a collaborative environment where we partner with one another and with others in the community:
- an innovative environment where we take reasoned risks and move nimbly;
- a results-oriented environment where we provide and expect exceptional performance and service.

### Added value for students

- SMU has a nationally-recognized, state-of-the- art human simulation facility at the Health Science Simulation Center (HSSC), and the Motion Analysis Research Center on the Oakland campus. SMU's other campuses are also equipped with human simulation laboratories.
- A primary strategic objective of SMU is making the campus more diverse and inclusive of all students, staff, and faculty. Students have continuous service learning opportunities in diverse environments in their programs.
- Students are introduced to clinical experiences very early in their programs.
- SMU's graduates have one of the highest rates of employment in Northern California within one year of
- SMU has a robust interprofessional education platform with the goal of graduating health care providers who bring an inclusive, respectful, and collaborative approach to personcentered care

Founded in 1909, Samuel Merritt University became a degree-granting institution in 1981. Today, Samuel Merritt University is a health sciences university offering a bachelor's degree in nursing and graduate degrees in nursing, occupational therapy, physical therapy, physician assistant, and podiatric medicine. Admission is selective. The University's facilities include a classroom complex, student recreation areas, a comprehensive health sciences library, computer learning laboratories, and specialized laboratories for gross anatomy, human performance, physical therapy, living skills, human occupation, splinting/orthotics, nursing skills, and human simulation. Students are offered a variety of clinical experiences in more than 1000 health care facilities. The University is an affiliate of Sutter Health.

### **CURRENT PROGRAMS & YEARS OF INCEPTION**

#### 1981 Bachelor of Science in Nursina

#### 1993 Master of Science in Nursing-Post Professional Family

# Nurse Practitioner

Master of Science in Nursing-Certified Registered Nurse Anesthetist

Master of Occupational Therapy

1996 Entry Level Master of Science in Nursing-Case Management

1997 Master of Science in Nursing-Post **Professional Case** Management

Master Physician Assistant

Entry Level Master of Science in Nursing-Family Nurse Practitioner

2002

**Doctor of Physical Therapy** 

Doctor of Podiatric Medicine (California School of Podiatric Medicine)

2005

Accelerated Bachelor of Science in Nursing

2011 Doctor of **Nursing Practice** 

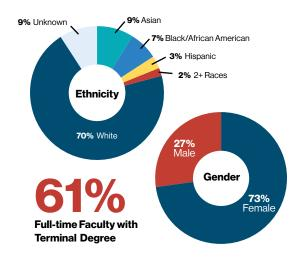
2015 Master of Science in Nursing-Family Nurse Practitioner

2016 RN to BSN

2016 Doctor of Occupational Therapy

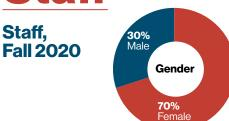


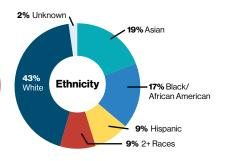
### Faculty, Fall 2020



Faculty Profile, Fall 2020	Full-Time	Part-Time	Professor	Associate Professor	Assistant Professor	Instructor
Basic Sciences	7	1		4	3	
California School of Podiatric Medicine	18	5	3	1	14	
Health Sciences Simulation Center	8		1	1	4	2
Motion Analysis Research Center	2		1		1	
Occupational Therapy	12	13	2	5	5	
Physical Therapy	16	24	5	3	5	3
Physician Assistant	8	14		2	6	
School of Nursing	109	110	10	6	52	41
Total	180	167	22	22	90	46

Staff Staff,





## John A. Graziano **Memorial Library, 2020**

Books/Monographs 13,305 **Bound Journals** 16,935 Electronic Journals 5,449 Audio/Video Materials 2,025 Online Subscribed Databases 22 Electronic Books 346

## Leadership

### President

Ching-Hua Wang, MD, PhD

Chief of Staff and Vice President, University Initiatives

Emily Prieto-Tseregounis, PhD

**Provost and Vice President, Academic Affairs** Fred Baldini, PhD

Vice President, Advancement and Communications Al Frisone, MA

Vice President, Student Affairs

Timothy Cranford, MS

### Governing Board

Seventeen-Member Board of Regents

## Contact

### **Oakland Campus**

3100 Telegraph Avenue, Suite 1000 Oakland, California 94609 8006076377 510.879.9200

### Fresno Campus

1791 E. Fir Avenue Fresno, California 93720 800.607.6377

### Sacramento Campus

2710 N. Gateway Oaks Drive, Suite 360 Sacramento, California 95833 916.646.2770

### San Francisco Peninsula Campus

1720 South Amphlett Boulevard, Suite 300 San Mateo, California 94402 650.292.5565

### **College Identification Numbers**

SAT, FAF, AND TOEFL #4750 GRE #3358, #2069 (Nursing CAS), #7593 (PTCAS) ACT #0412 FAFSA #007012



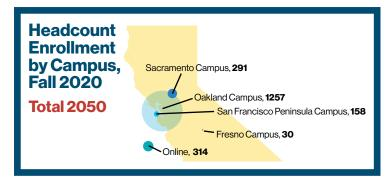




@SamuelMerrittU samuelmerritt.edu



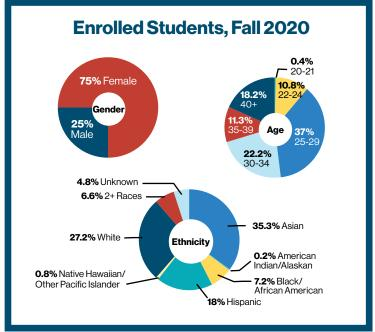
#### Fall 2020 Accelerated Bachelor of Science in Nursing 293 Bachelor of Science in Nursing 251 RN to BSN 148 Undergraduate non-degree seeking 44 Certificate - Family Nurse Practitioner 10 Entry Level Master of Science in Nursing - Case Management 119 Entry Level Master of Science in Nursing - Family Nurse Practitioner 164 Master of Science in Nursing - Certified Registered Nurse Anesthetist 84 Master of Science in Nursing - Family Nurse Practitioner Online 263 Master of Science in Nursing - Post Professional Case Management 2 Master of Occupational Therapy 20 Master Physician Assistant 131 **Doctor of Nursing Practice** 41 Post-Baccalaureate FNP/DNP 52 **Doctor of Occupational Therapy** 106 Doctor of Physical Therapy 141



181

2050

Doctor of Podiatric Medicine



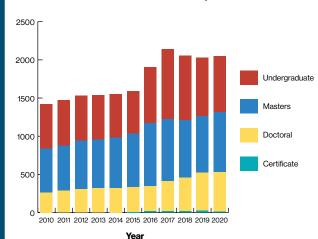
## **Headcount Enrollment and FTE by Term**

	Undergraduate	Certificate	Masters	Doctoral	Total
Fall 2020 headcount	736	10	783	521	2050
Fall 2020 FTE	706.20	6.00	749.33	478.58	1940.11
Spring 2021 headcount	740	7	705	514	1966
Spring 2021 FTE	719.90	5.17	687.67	455.33	1868.07

## Entering Students' GPAs, Fall 2020 (Average)

Accelerated/Bachelor of Science in Nursing	3.22
RN to BSN	2.90
Entry Level Master of Science in Nursing	3.10
Master of Science in Nursing - Family Nurse Practitioner	3.29
Master of Science in Nursing - Certified Registered Nurse Anesthetist	3.49
Master of Occupational Therapy	3.76
Master Physician Assistant	3.42
Doctor of Nursing Practice	3.44
Doctor of Occupational Therapy	3.58
Doctor of Physical Therapy	3.37
Doctor of Podiatric Medicine	3.26

## Headcount Enrollment, Fall 2010-2020



	Undergraduate	Masters	Doctoral	Certificate	Total
2010	585	575	262		1422
2011	593	595	285		1473
2012	584	641	305		1530
2013	589	636	317		1542
2014	574	658	321		1553
2015	556	704	326	7	1593
2016	738	820	331	18	1907
2017	919	808	396	18	2141
2018	843	756	440	15	2054
2019	768	736	502	23	2029
2020	736	783	521	10	2050



30% First in family to attend college

## **Student Success and Achievements**

## First Year Retention Rates by Program, 2019-2020 Cohort

All Programs	95%		
Doctor of Podiatric Medicine	98%		
Doctor of Physical Therapy	100%		
Doctor of Occupational Therapy	98%		
Doctor of Nursing Practice**	92%	MSN-FNP- Online, MSN-FNP, MSN-CRNA  **Includes DNP and FNP/DNP	
Master Physician Assistant	100%		
Master of Science in Nursing*	90%		
Certificate - Family Nurse Practitioner	100%		
RN to BSN	89%	ELMSN-FNP, MSN-CM,	
Bachelor of Science in Nursing	99%	ELMSN-CM,	
Accelerated Bachelor of Science in Nursing	98%	*Includes	

### Degrees Awarded, 2019-2020

Total Degrees Awarded 2019-2020	908
Doctor of Podiatric Medicine (DPM)	35
Doctor of Physical Therapy (DPT)	35
Doctor of Occupational Therapy (OTD)	30
Doctor of Nursing Practice (DNP)	17
Master Physician Assistant (MPA)	46
Master Occupational Therapy (MOT)	7
Master of Science in Nursing - Certified Registered Nurse Anesthetist (MSN)	26
Master of Science in Nursing - Family Nurse Practitioner (MSN)	143
Master of Science in Nursing - Case Management (MSN)	46
Family Nurse Practitioner Certificate (Certificate)	13
RN to BSN (BSN)	77
Bachelor of Science in Nursing (BSN)	433



#### **Licensure Pass Rates,** First-Time Takers, 2020 **SMU** US Accelerated Bachelor of Science in Nursing (NCLEX) 94% 90% 80% 90% Bachelor of Science in Nursing (NCLEX) Entry Level Master of Science in Nursing (NCLEX) 82% 90% 100% N/A Master of Occupational Therapy (NBCOT) Master Physician Assistant (PANCE) 98% 95% Doctor of Occupational Therapy (NBCOT) 100% N/A Doctor of Physical Therapy (NPTE) 91% 92% Doctor of Podiatric Medicine (APMLE-PART II) 87% 90%

## Student Satisfaction with Academic Experience

Likert scale 1 to 5 (student satisfaction/agreement)

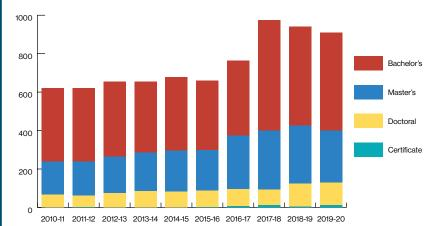
4.07 Instructors in my program are accessible and supportive

4.11 SMU has a welcoming and inclusive climate

4.15 SMU embraces diversity, equity, and inclusion

Source: 2021 Student Satisfaction Survey

## Degrees Awarded, 2010–2020



Year

	Bachelor's	Master's	Doctoral	Certificate	Total
2010-11	381	173	66		620
2011-12	380	178	60	1	619
2012-13	390	190	75		655
2013-14	367	202	84		653
2014-15	383	213	82		678
2015-16	362	209	87	1	659
2016-17	392	276	89	7	764
2017-18	577	306	80	13	976
2018-19	516	302	119	4	941
2019-20	510	268	117	13	908

## Recent Student/Faculty **Collaborative Work in Clinical** and Community **Service Settings**

New research out of Samuel Merritt **University's Occupational Therapy** program published in the Journal of Occupational Therapy Education, showed improvements in students' self-reported knowledge of culturally responsive care. https://bit.ly/OT-research



Lorraine Petti, a self-proclaimed "mad scientist," has been creating skin for her students to practice suturing for seven years, refining her recipe over and over to make it as realistic as possible. https://bit.ly/petti-skin



About three years ago, Sarah Jingying Zhang, PhD, CRNA '15, began looking for solutions to America's opioid epidemic. Her ongoing—and now award-winning research—focuses on alternatives to common opioids used for chronic pain management, opioids that can be highly addictive and not effective for treating pain. https://bit.ly/2M031CG

## Alumni

### Employment Details Source: 2019-2020 Alumni Surveys

### **State of Employment**

12% Outside of California



### **Primary Job Responsibilities**

7% Management 3% Education

### **Location of Primary Worksite**

3% Rural 29% Suburban 68%



### Employer Ratings of Graduates Source: Employer Survey 2019-2020

88% Dependability and attendance Functions as a team member who contributes to the 88% attainment of departmental/organizational goals

88% Flexibility and adaptability

In comparison with other employees in your organization

% rating SMU graduates "very good or excellent"

### **Supervisory Role**

(types of personnel supervised by SMU graduates)

29% Unlicensed Professional Staff 28% Clinical Preceptor 20% 14% Technical Support Personnel Clerical Personnel 13%

Note: SMU graduates can have multiple supervisory roles.

Graduates are employed in Medically Underserved Areas/Populations (MUA/P) designated worksites

93%

Graduates are employed in Health Professional Shortage Areas (HPSA) designated worksites

## **Accreditation**

Organization	Address	Program/Facility
WASC Senior College and University Commission (WSCUC)	985 Atlantic Avenue, Suite 100 Alameda, CA 94501, 510.748.9001	Institutional Accreditation for Samuel Merritt University
Accreditation Council for Occupational Therapy Education (ACOTE)	4720 Montgomery Lane, Suite 200 Bethesda, MD 20814, 301.652.2682	Entry-level Master's Degree Program in Occupational Therapy (MOT)
Accreditation Council for Occupational Therapy Education (ACOTE)	4720 Montgomery Lane, Suite 200 Bethesda, MD 20814, 301.652.2682	Entry-level Doctoral Degree Program in Occupational Therapy (OTD)
California Board of Registered Nursing (BRN)	P.O. Box 944210 Sacramento, CA 94244, 916.322.3350	Baccalaureate Program in Nursing (BSN) Certificate and Master's Degree in Nursing (MSN) - Family Nurse Practitioner Program
Commission on Collegiate Nursing Education (CCNE)	One Dupont Circle, NW, Suite 530 Washington, DC 20036, 202.887.6791	Baccalaureate Program in Nursing (BSN) Master's Degree in Nursing (MSN)
Commission on Collegiate Nursing Education (CCNE)	One Dupont Circle, NW, Suite 530 Washington, DC 20036, 202.887.6791	Doctor of Nursing Practice (DNP)
Commission on Accreditation in Physical Therapy Education (CAPTE)	Department of Accreditation American Physical Therapy Association 1111 North Fairfax Street Alexandria, VA 22314, 703.706.3245	Entry-level Doctoral Degree Program in Physical Therapy (DPT)
Council on Accreditation of Certified Registered Nurse Anesthetist Educational Programs (COA)	222 South Prospect Avenue Park Ridge, IL 60068, 847.692.1160	Post-professional Certificate and Master's Degree Program in Certified Registered Nurse Anesthetist (MS)
Accreditation Review Commission on Education for the Physician Assistant (ARCPA)	12000 Findley Road, Suite 150 Johns Creek, GA 30097, 770.476.1224	Entry-level Master's Degree Program for Preparation of Physician Assistants (MPA)
Council on Podiatric Medical Education (CPME)	9312 Old Georgetown Road Bethesda, MD 20814, 301.581.9200	Doctoral Degree Program in Podiatric Medicine (DPM)
Society for Simulation in Healthcare	2021 L Street, NW, Suite 400 Washington, DC 20036, 866.730.6127	Health Sciences Simulation Center (HSSC)

<sup>\*</sup>The baccalaureate degree programs in nursing/master's degree programs in nursing/Doctor of Nursing Practice programs and/or post-graduate Advanced Practice Registered Nurse (APRN) certificate program at Samuel Merritt University is accredited by the Commission on Collegiate Nursing Education (www.ccneaccreditation.org).

## **Financials**

### Over \$45 million in endowment funds available for the benefit of students and university operations

Application Process | Priority filing date for FAFSA: March 2. FAFSA accepted on a rolling basis. Notification of awards on a rolling basis beginning April 1.

### Scholarships and Grants (2019-2020)

Types: Federal (Pell, SEOG), State (Cal Grants A and B), college, and private grants; Federal, state, college, and private scholarships; Merit and need-based scholarships.

### \$500 to \$59,000

Range of undergraduate scholarship and grant aid

### \$500 to \$36,000

Range of graduate scholarship and grant aid

### \$6,708,993

Total scholarship and grant aid awarded to undergraduate students

### \$3,955,280

Total scholarship and grant aid awarded to graduate students

#### 78%

Undergraduate students who received some form of financial aid/assistance

### 82%

Graduate students who received some form of financial aid/assistance

### Loans (2019-2020)

Types: Stafford, NSL, PLUS, Perkins, HPSL, state, school, private; deferred payment plans are available.

### \$1,000 to \$85,000

Range of loans to undergraduates

### \$1,000 to \$108,000

Range of loans to graduates

### \$23.9 million

Total loan funds awarded to undergraduate students

### \$60 million

Total loan funds awarded to graduate students

#### 56%

Undergraduate students who received loans

### **74**%

Graduate students who received loans

### Student Employment

### 10.8%

Full-time students who worked on campus through Work/Study program

#### \$1,916

Average amount earned by students through Work/Study program